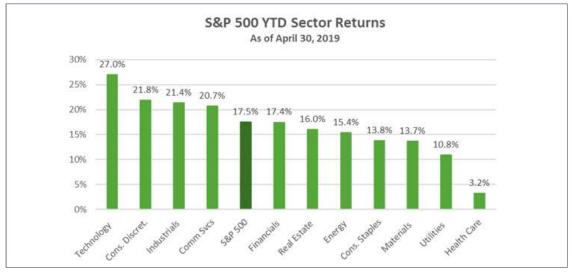
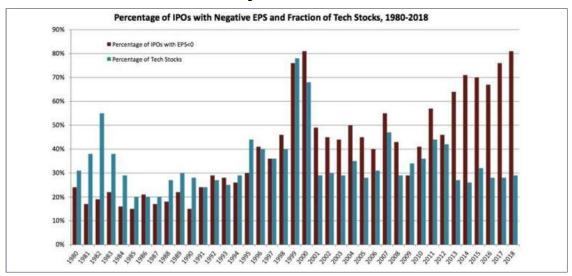
# Market Recap

### Cyclical Sectors Leading the Market



Source: Harbour Capital Advisors

### Unprofitable IPOs



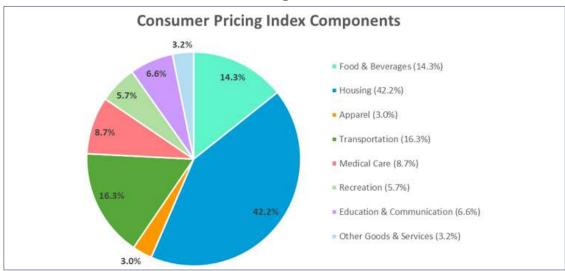
Source: Jay R. Ritter, University of Florida

The S&P 500 has made a linear recovery from its pullback at the end of last year, returning +17.5% YTD. The run-up can be largely attributable to a mix of better than expected corporate profits and a more accommodative Fed. Cyclical sectors (e.g. Industrials and Consumer Discretionary) have generally outperformed the broader market, defensive areas have lagged (e.g. Staples and Utilities), and the Technology sector continues to set the pace, fueled by robust secular growth trends. Healthcare legislation has been in the spotlight of the 2020 presidential campaign, which has led many investors to reevaluate sector multiples due to increased uncertainty. Overall, expectations have risen during the rally — any material slip ups at this point are likely to result in a pull-back.

The ongoing health of the IPO market tends to be a useful gauge of market sentiment, as investors reveal their enthusiasm (or lack thereof) for promising but risky new issues. On average, newer companies tend to be less profitable than most, as they make substantial upfront investments in marketing and infrastructure in the hopes of generating strong earnings growth down the road. This approach is most common in the Technology sector, where many companies' business models effectively leverage fixed costs as their customer base grows. In recent years, however, investors have shown an increased willingness to buy shares in money-losing businesses from other sectors of the economy. While this development may be attributable to the evolution of modern business models, it could also be a sign of haphazard speculation.

## Market Recap

### **Measuring Inflation**



Source: Bureau of Labor Statistics, Harbour Capital Advisors

#### Fast Food



Source: Statista

The Consumer Price Index (CPI) is the primary index used by the Fed to track inflation. The index, which is released on a monthly basis by the Bureau of Labor Statistics (BLS), measures price changes associated with the cost of living in urban environments from the current period relative to a base period. The weights of the underlying CPI components are derived from detailed expenditure information provided by individuals. Over time, the weightings are adjusted to better reflect evolving consumer spending habits. It comes as little surprise that Medical Care has been the fastest growing component of CPI, as associated costs have nearly doubled over the past 20 years.

Most major fast food chains generate two-thirds of their overall sales via the drive-thru, so optimizing that customer experience is a must for an industry built on convenience. As such, improving the speed and accuracy of the drivethru ordering experience is an important consideration whenever a fast food restaurant makes changes to their meu - even small changes in the food preparation process can create a logiam that may deter potential customers. Over the years, companies have embraced new technology to improve the overall experience, such as LED menus for better order accuracy and the usage of tablet-based ordering to break up especially long lines. While McDonald's and Chick-fil-A lag peers in drivethru speed, it may be a byproduct of their success - those two companies had much higher average drive-thru traffic than any other brand.

**Contact:** If you have any questions or comments, please do not hesitate to contact us at 703.992.6164. For more information about Harbour Capital Advisors, please visit our website at <a href="https://www.harbourcapitaladvisors.com">www.harbourcapitaladvisors.com</a>.

Disclosure: Harbour Capital Advisors, LLC ("HCA") is an SEC-registered investment adviser located in McLean, Virginia. HCA and its representatives are in compliance with the current filing requirements imposed upon SEC-registered investment advisers by those states in which HCA maintains clients. HCA may only transact business in those states in which it is registered or qualifies for an exemption or exclusion from registration requirements. A direct communication by HCA with a prospective client shall be conducted by a representative that is either registered or qualifies for an exemption or exclusion from registration in the state where the prospective client resides. For information pertaining to the registration status of HCA, please contact the SEC or the state securities regulators for those states in which HCA maintains a notice filing. A copy of HCA's current written disclosure statement discussing HCA's business operations, services, and fees is available from HCA upon written request. HCA does not make any representations or warranties as to the accuracy, timeliness, suitability, completeness, or relevance of any information prepared by any unaffiliated third party and takes no responsibility therefor. All such information is provided solely for convenience purposes only and all users thereof should be guided accordingly. Past performance may not be indicative of future results. Therefore, there can be no assurance (and no current or prospective client should assume) that future performance of any specific investment or investment strategy (including the investments and/or investment strategies recommended or undertaken by HCA) made reference to directly or indirectly by HCA will (i) be suitable or profitable for a client or prospective client's investment portfolio or (ii) equal the corresponding indicated historical performance level(s). Different types of investments involve varying degrees of risk. Historical performance results for investment indices and/or categories generally do not reflect the deduction of transaction and/or custodial charges, the deduction of an investment management fee, or the impact of taxes, the incurrence of which would have the effect of decreasing historical performance results. The material contained herein is provided for informational purposes only and does not constitute an offer to buy or sell or a solicitation of an offer to buy or sell any option or any other security or other financial instruments. Certain content provided herein may contain a discussion of, and/or provide access to, HCA's (and those of other investment and noninvestment professionals) positions and/or recommendations as of a specific prior date. Due to various factors, including changing market conditions, such discussion may no longer be reflective of current position(s) and/or recommendation(s). Moreover, no client or prospective client should assume that any such discussion serves as the receipt of, or a substitute for, personalized advice from HCA, or from any other investment professional. HCA is neither an attorney nor an accountant, and no portion of the content provided herein should be interpreted as legal, accounting, or tax advice. The tax information contained herein is general in nature and is provided for informational purposes only. HCA does not provide legal, tax, or accounting advice. HCA cannot guarantee that such information is accurate, complete, or timely. Laws of a particular state or laws which may be applicable to a particular situation may have an impact on the applicability, accuracy, or completeness of such information. Federal and state laws and regulations are complex and are subject to change. Changes in such laws and regulations may have a material impact on pre- and/or after-tax investment results. Rankings and/or recognition by unaffiliated rating services and/or publications should not be construed by a client or prospective client as a guarantee that he/she will experience a certain level of results if HCA is engaged, or continues to be engaged, to provide investment advisory services, nor should it be construed as a current or past endorsement of HCA by any of its clients. Rankings published by magazines, and others, generally base their selections exclusively on information prepared and/or submitted by the recognized adviser.